

Angola Weekly | 14/02

Market Information

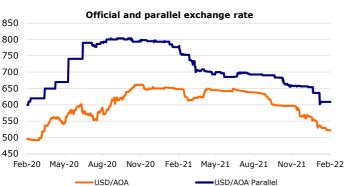
In January, national year-on-year inflation rose to 27.66%, the 10th consecutive month of rise and the highest value since July 2017. According to INE data, in monthly terms, the first month of the year was marked by a deceleration in price rises to 2.00%: 10 basis points (bp) below December. The prices of food and non-alcoholic beverages rose 2.29%, compared to the increase of 2.46% in December. The class that registered the highest monthly variation was alcoholic beverages and tobacco, with an increase of 2.33% (+0.13 p.p compared to the increase in December). Our forecast is for inflation to ease to 18.6% at the end of the period, influenced by the stronger Kwanza and an easing of logistical pressures.

Net International Reserves (NIR) closed January 2022 at USD 10.8 billion (bn), representing an increase of USD 767 million compared to the last month of 2021, and the highest value since May 2020. At a time when the price of oil continues to rise in international markets - with Brent priced above USD 93 today - reserves recorded a growth of around 20% year-on-year (USD 10.6bn vs. USD 8.8bn). According to our calculations, the current net reserves represent approximately 7 months of imports of goods and services. Looking at Gross International Reserves, these stood at USD 16.2bn, compared to USD 15.5bn at the end of December 2021.

According to BNA data and BFA calculations, the trade balance in goods likely closed 2021 with a surplus of USD 21.3bn, an improvement of USD 9.9bn. In particular, exports recovered by around 57%, to USD 32.8bn, with crude oil exports up 50% yoy; overseas diamond sales rose 45% yoy, and other exports rose 139% yoy. In particular, exports of liquefied natural gas (LNG) likely had a very significant impact, due to the very high price in the 2nd half of the year. On the import side, there was a growth of 20% yoy, with emphasis on the import of non-food goods, since purchases of foodstuffs abroad decreased by 8% last year, being below USD 2bn – this was the 4th consecutive year of decline, and shows the beginning of a process of import substitution in foodstuffs. Fuel imports grew 107% yoy (due to the effect of higher oil prices), and other imports rose 17% yoy.

The Government expects to take on AOA 6.88 Trillion (Tn) in debt this year – AOA 3.83Tn in external debt and AOA 3.05Tn in domestic debt. According to the Annual Debt Plan, the Executive foresees that 30% of the internal debt will be through the issuance of Treasury Bills, 63% through Treasury Bonds and 7% through loan agreements. On the external debt side, the government expects that 47% will be disbursed through the issuance of Eurobonds in the amount of 1.8Tn (close to USD 2.75bn).





Macroeconomic Forecasts

Indicator	2021*	2022*	2023*
GDP change (%)	1.3	3.9	2.6
Average Inflation (%)	25.8	21.0	14.8
Current Account (% GDP)	10.4	3.8	1.9

*BFA forecasts

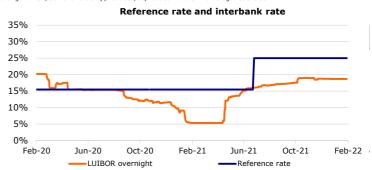
Sovereign Rating

Rating Agency	Rating	Outlook	Last change
Fitch	B-	-	21/01/22
Moody's	В3	Stable	13/09/21
Standard & Poor's	B-	Stable	04/02/22

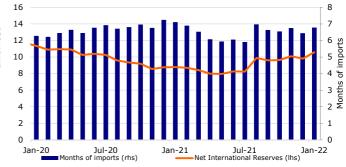
Monetary and ForEx data*

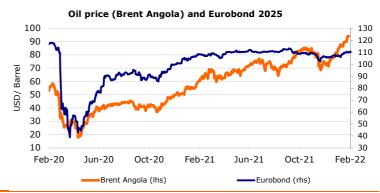
		Change		
	11/02/22	7 days (p.p./%)	YTD (p.p./%)	12 months (p.p./%)
LUIBOR O/N	18.96%	0.00	0.00	13.32
USD/AOA	521.7	-0.11%	-6.00%	-19.48%
AOA/USD	0.00192	0.11%	6.38%	24.20%
EUR/AOA	594.3	0.76%	-5.52%	-24.34%
EUR/USD	1.135	-0.86%	-0.18%	-6.43%
USD/ZAR	15.21	-1.62%	-4.55%	4.00%

*Change of USD/AOA (or EUR/AOA) shows the appreciation/depreciation of the USD (or EUR) against the Kwanza; the change of AOA/USD shows the appreciation/depreciation of the Kwanza against the USD.



International Reserves and months of imports





This publication is exclusively for private use. The information contained in this publication was obtained from sources considered reliable, but its accuracy cannot be fully guaranteed. Any recommendations given herein are intended exclusively for internal use and may be changed without prior notice. The opinions expressed herein are entirely the responsibility of its authors; they reflect only the authors' points of view and may not follow the position of BFA in the markets in question. BFA or any of its affiliates, through its employees, cannot be held responsible for any direct or potential loss resulting from the use of this publication or its contents. BFA and its employees may hold positions in any assets referred to in this publication. Reproduction of part or all of this publication is permitted, subject to the indication of the source.